

High-Powered Antenna

100 - 6000 MHz

Product Code: OMNI-A0306

SPECIFICATIONS:

| Electrical: | |
|----------------------------|-----------------------------------|
| | |
| Frequency: Band A | 100 – 500 MHz |
| Band A Band B | 500 – 1000 MHz |
| Band C | 1000 – 1000 MHz |
| Band C Band D | 2500 – 6000 MHz |
| VSWR: | 2500 – 6000 MHZ |
| Band A | < 2.5:1 |
| Band B | < 2.5:1 |
| Band C | < 2.5:1 |
| Band D | < 2.5:1 |
| | |
| Nominal input impedance | 50 Ω |
| Connector | 4 x N-type female |
| Power: | 450 W |
| Band A Band B | 150 W 100 W |
| Band B Band C | 100 W |
| Band D | 50 W |
| Polarisation | Vertical |
| Pattern | Omni-directional |
| | |
| Gain | See graphs |
| Groundplane requirements | Required (1500mm x 1500mm |
| | recommended) |
| Mechanical: | |
| Base (d x h) | 140 mm x 1100 mm |
| Radiator diameter | < 86 mm |
| Weight | < 6 kg |
| vveignt | - O Ng |
| Environmental: designed to | meet the following specifications |
| Wind survival | 180 km/h |
| Temperature range | - 30 °C to +70 °C |
| Water ingress rating | IP65 |

PRODUCT DESCRIPTION:

The OMNI-A0306 is a high-powered antenna designed for vehicle applications in the 100 to 6000 MHz frequency band. The antenna may be used at frequencies as low as 80 MHz if a higher VSWR and lower gain can be tolerated.

The fibre glass radome is equipped with spring mounting to allow whip-action and resistance to impacts and obstructions.

Band A is groundplane dependent and a ground strap is provided to aid with grounding. Bands B, C and D are ground plane independent.

VERSION: 1.4



PRODUCT FEATURES:

- 100 to 6000 MHz frequency range
- Rugged
- Suited for vehicle-mount applications

APPLICATION:

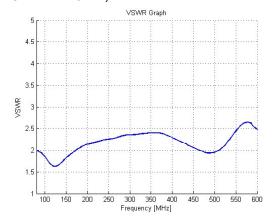
• High-power applications

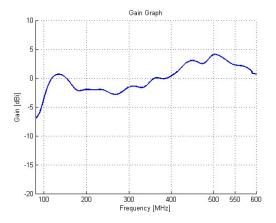
High-Powered Antenna

100 - 6000 MHz

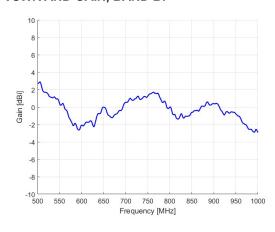
Product Code: OMNI-A0306 VERSION: 1.4

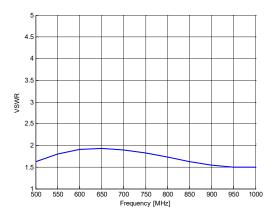
VSWR AND GAIN, BAND A:



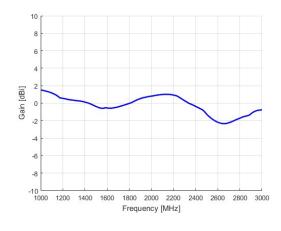


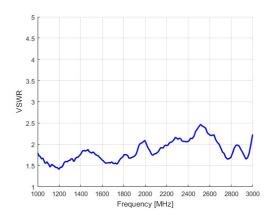
VSWR AND GAIN, BAND B:





VSWR AND GAIN, BAND C:





High-Powered Antenna

100 – 6000 MHz

Product Code: OMNI-A0306 VERSION: 1.4

VSWR AND GAIN, BAND D:

